

CFM INDOSUEZ PRUDENCE

Marketing communication - January 2024

INVESTMENT OBJECTIVE

The objective of the CFM Indosuez Prudence FCP is to seek consistent performance in the context of controlled risk based on management of a selection of UCIs spread across all asset classes with an investment horizon of more than three years to generate a performance superior to its benchmark composed of the following indices: the ESTR Index (Euro Short Term Rate) + 8,5 points (30%), the EuroMTS Global index (formerly CNO Europe) (reinvested coupons) (50%), the MSCI Europe index (reinvested dividends) (15%) and the MSCI World ex Europe index (reinvested dividends) (5%).

RISK / RETURN PROFILE



The synthetic risk/return reward indicator classifies the Fund on a scale of 1 to 7(1 representing the lowest level of risk and 7 the highest level of risk).

See explanation in the Key Investor Information Document or in the fund's simplified prospectus

PERFORMANCE BY CALENDAR YEAR (net of fees)

	2023	2022	2021	2020	2019	2018
Portfolio	5.01%	-9.82%	3.74%	-2.25%	5.85%	-5.39%
Benchmark	8.07%	-11.31%	2.98%	3.03%	8.53%	-1.27%

PERFORMANCE AS AT 31/01/2024 (net of fees)

	YTD	1 month	1 year	3 years	5 years
Since	29/12/2023	29/12/2023	31/01/2023	29/01/2021	31/01/2019
Portfolio	0.50%	0.50%	3.73%	-1.48%	-0.46%
Benchmark	0.27%	0.27%	5.69%	-0.61%	8.64%

Sources: Fund management company

Past performance is no guarantee of future results and is not constant over time. Performances are calculated by comparing the net asset value at the end of the period to that at the beginning of the period. The figures shown are calculated in the reference currency of the share class. They are calculated after deduction of all charges, with the exception of any entry/exit charges. Net figures do not take account of taxes applicable to the average retail individual client in their country of residence. When the currency shown differs from the client's currency, there is a currency risk that can result in a decrease in value.

KEY DATA	
Net asset value	1,407.24 EUR
Net Asset Value Date	31/01/2024
Assets under management (AUM)	32.95 (million EUR)
ISIN codes - Income appropriation	MC0010000164 - Accumulation
Max entry fee	3.00%
Max redemption fee	0.00%
Management fee max.	1.00%

NET PERFORMANCE OVER FIVE YEARS OR SINCE FUND LAUNCH



VOLATILITY BY ROLLING PERIOD AS AT 31/01/2024

	1 year	3 years	5 years
Portfolio	3.4%	4.1%	5.0%
Benchmark	4.4%	4.9%	5.0%

Volatility is a statistical indicator that measures the magnitude of changes in an asset around its average.

MAIN CHARACTERISTICS	
Legal structure	Mutual Fund (FCP) Monegasque
Fund launch date	14/02/2001
Domicile	Monegasque
Eligible PEA	No
Benchmark index	30% EURSTR+8,5 BP + 50% EuroMTS Global + 15% MSCI Europe + 5% MSCI World ex Europe
	Dividends/coupons reinvested
Currency (shareclass and benchmark)	EUR
NAV calculation	Daily
Order reception	D 17:00
Subscription/redemption	Unknown price
Minimum subscription amount	1.00 Share(s)
Subsequent subscription amount	1.00 Share(s)
Payment	J+4
Recommended investment horizon	3 years
Management company	CFM Indosuez Gestion
Custodian	CFM Indosuez Wealth

Architects of Wealth

Investors in this fund must read and fully understand the fund prospectus. This information is provided for indicative purposes only and in no way constitutes investment advice or an offer to buy or sell. CFM Indosuez Wealth, is a limited company (Société Anonyme) under Monegasque law with share capital of €34,953,000. Registered office: 11, Boulevard Albert 1er, BP 499 - MC 98012 Monaco cedex. Registered with the R.C.I under number 56S00341.

MANAGEMENT TEAM



Frédéric StaubPortfolio Manager



Frédéric Longhi
Portfolio Manager

MANAGEMENT TEAM COMMENT

The ECB left its key rates unchanged for the third time and, in addition to inflation figures, will wait for wage growth data to announce a possible rate cut in June. In the United States, all indicators were positive, with GDP up 3.3% on an annualised basis and PCE inflation, an indicator followed by the Fed, rising 2.6% year-on-year in December.

Yields thus generally continued their strong movement of the last two months, with the German Bund rising from 2% to 2.16% and the US 10-year rebounding by 40bp from its lowest point. The dollar appreciated from 1.1 to 1.08. The equity markets continued to rally, after a few days of consolidation. Technology stocks drove the indices, with the Nasdaq up nearly 4%, and ASML (+15%) and SAP (+13%) following publications in Europe. Luxury goods stocks, with LVMH up 13% following earnings results, benefited the Paris index.

Against this backdrop, the fund ended the month up 0.5%. The equity and bond segments contributed equally to performance. We increased bond sensitivity by buying an ETF on the European 7/10 year after the consolidation movement. In equities, we increased our exposure to the technology sector in general by buying trackers on the European underlying index and on the Nasdaq. Finally, we sold out of consumer-exposed sectors such as food and consumer discretionary.

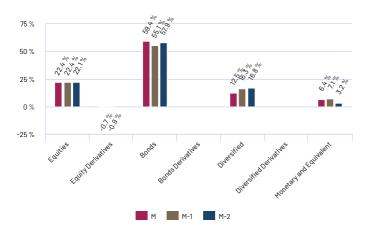
BREAKDOWN BY TYPE OF ASSETS

	Portfolio
Equities	22.37%
Equity Derivatives	-0.66%
Bonds	59.37%
Bond derivatives	-
Diversified	12.53%
Cash & equivalents	6.39%

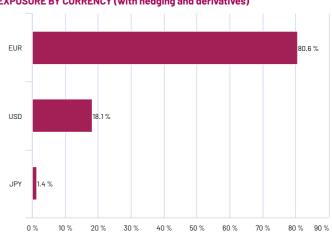
MAIN POSITIONS

	Types of assets	Portfolio
INDO FDS US DOLLAR BONDS	Bonds	8.03%
INDOSUEZ FUNDS GLOBAL BONDS EUR 2026 GX	Bonds	6.53%
DNCA INVEST ALPHA BONDSI EUR	Diversified	4.53%
iShares Usd Treasury Bd 7-10yr ETFUSD Di	Bonds	4.43%
AMUNDI S&P 500 UCITS ETF - USD (C)	Equities	4.30%
EDR SIGNATURES FINANCIAL BDS-C	Bonds	3.87%
ISHARES DOWJONES INDUS AVG UCITS ETF	Equities	3.63%
LYX EUR GOV 7-10 ETF(PAR)	Bonds	3.53%
INDO FDS CHRONOS 2029 USD GX	Bonds	3.22%
GRAHAM MACRO UCITS I EUR ACC	Diversified	3.02%

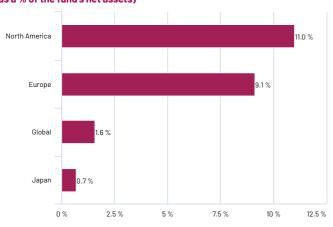
CHANGE IN BREAKDOWN BY ASSET TYPE (including derivatives)



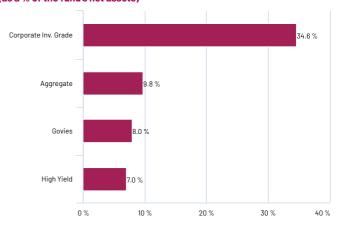
EXPOSURE BY CURRENCY (with hedging and derivatives)



GEOGRAPHICAL BREAKDOWN OF THE EQUITIES SEGMENT (as a % of the fund's net assets)



BREAKDOWN OF THE BONDS BY TYPE (as a % of the fund's net assets)



Architects of Wealth

Investors in this fund must read and fully understand the fund prospectus. This information is provided for indicative purposes only and in no way constitutes investment advice or an offer to buy or sell. CFM Indosuez Wealth, is a limited company (Société Anonyme) under Monegasque law with share capital of €34,953,000. Registered office: 11, Boulevard Albert 1er, BP 499 - MC 98012 Monaco cedex. Registered with the R.C.I under number 56S00341.